# COMPUTERS & MULTIMEDIA -Sem III -SYBAMMC ENGLISH - Dec 2020

#### \* INSTRUCTIONS

- \* Attempt 40 out of 50 questions.
- \* Each question carry 1.5 mark
- \* Total Marks 60.
- \* Total Time 1 Hour
- \* Required
- 1. Email \*
- Student Roll No. \* 2.
- 3. Student ID No. \*
- ΠE Student Full Name (surname first name middle name) 4.
- 5. Sound forge is a \_\_\_\_\_

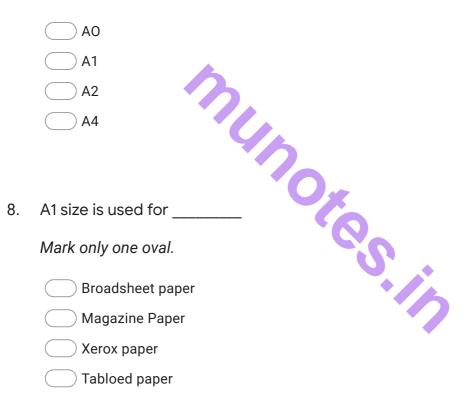
- ) Video Editing Software
- ) Audio Editing Software
- ) Photo Editing Software
- ) Audio Video Editing Software

6. PNG stands for\_\_\_\_\_

Mark only one oval.

- Portable Natural Graphics
- Piped natural gas
- Present Natural Graphics
- Portable Network Graphics
- 7. Which is the largest paper size ?

Mark only one oval.



9. What should be the Gutter Width of the Layout in QuarkXPress?

- 0.165 Inch
- ( 0.166 Inch
- 0.167 Inch
- 0.168 Inch

10. Item Tool is used to

Mark only one oval.

Linking Text Box

- Move, Resize and Reshape
- Unlinking Text Box
- Draw Text Box
- In what you can select more than two or three colors for the shape you choose 11.

Mark only one oval.

- Picture Content Tool

- Freehand Drawing
  Painter Tool
  Gradients

  What does CMYK color mode stand for? 12.

- Cyan Magenta Yellow Blue
- Cyan Magenta Yellow Kole
- Cyan Magenta Yellow Brown
- 13. What is the native file format for photoshop?

Mark only one oval.

.JPEG

- .CDR
- .PSD
- .PRPROJ

14. What is the full form of RGB?

Mark only one oval.

- Red Green Blue
- **Red Gray Black**
- **Red Green Brown**
- **Red Green Black**
- 15. In the stacking order, which layer would appear first in an image in Photoshop?

Mark only one oval.

- Whichever layer is selected
- The Top Layer
- The Bottom Layer
- The Background Layer
- Which tool allows you to select an area of an image and discard everything 16. is. outside of this area?

- Crop Tool
- **Eraser Tool**
- Smudge Tool
- Clone stamp
- 17. This tool lets you select and apply a range of colors (usually as a background) Mark only one oval.
  - Marquee Tool
  - **Gradient Tool**
  - Paint Brush Tool
  - **Clone Stamp Tool**

#### 18. What is the native file format for Corel Draw?

Mark only one oval.

.JPEG

- .CDR
- .PSD
- .PRPROJ
- 19. Use the Linking tool

## Mark only one oval.

to link text boxes.

to unlink text boxes

to select, move, resize, and reshape items

to remove a point from any type of path.

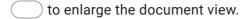
20. Use the Item tool

Mark only one oval.

- to select, move, resize, and reshape
- ) to remove a point from any type of path.
- to create a star-shaped box.
- to create an oval box

21. Use the Pan tool





- to reduce the document view.
- to create a Composition Zones box

22. Use the Rectangle Box tool \_\_\_\_\_

Check all that apply.

- to create an oval box.
- to create a circular box,
- to create a rectangular box and square box
- to create a Composition Zones box.

23. Use the Composition Zones tool

Mark only one oval.

to create a Composition Zones box.

) to create a star-shaped box

) To create a circular box

) to create a rectangular box and square box

24. Use the Line tool

Mark only one oval.

he Line tool \_\_\_\_\_\_ only one oval. to create straight diagonal lines of any angle.

to create Bézier lines and boxes.

to draw any shape line or box you want

25. Use the Add Point tool \_\_\_\_\_

# Mark only one oval.

to cut an item into distinct paths

) to add a point to any type of path.

to remove a point from any type of path

to automatically convert corner points to curve points

26. Use the Convert Point tool

Mark only one oval.

- to add a point to any type of path.
- to remove a point from any type of path
- to automatically convert corner points to curve points
- to cut an item into distinct paths.
- 27. Use the Select Point tool

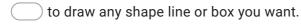
Mark only one oval.

- to add a point to any type of path.
- to remove a point from any type of path
- to automatically convert corner points to curve points t.
- to select curves
- 28. Use the Freehand Line tool

# Mark only one oval.

- to draw any shape line or box you want.
- to create a line
- to create a table
- to select curves
- 29. Use the Table tool \_\_\_\_\_

# Mark only one oval.



to create a line

- to create a table
- to select curves

30. Use the Zoom tool

## Mark only one oval.

- to enlarge or reduce the document view.
- to reposition the active layout.
- ) to enlarge the document view only
- to reduce the document view only
- 31. Use the Move Tool

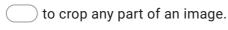
Mark only one oval.

- to move any area of an image
- to resize, and reshape
- to move a part of any image.
- to give shape of an image.
- 32. Use the Lasso Tools

# Mark only one oval.

- ) to make any selection on an image.
- to make a quick selection
- ) to give any particular shape of an image
- ) to sample a color from any image.

#### Use the Magic Wand Tool \_\_\_\_\_ 33.



- ) to give any particular shape of an image
- ) to sample a color from any image
- to make a quick selection

34. Use the Eyedropper Tool

Mark only one oval.

- to sample a color from any image.
- to clone of copy image information
- to Remove brown pupil
- to Remove red pupil
- 35. Use the Clone Stamp Tool

# Mark only one oval.

- to clone of copy image information
- to undo any tool used earlier.
- to sample a color from any image.
- to retouch the image.
- 36. Use the History Brush Tool

# Mark only one oval.

- to undo any tool used earlier.
- to remove any section of an image
- to highlight in different tone on any image.
- to clone of copy image information
- 37. Use the Background Eraser Tool

- to undo any tool used earlier.
- to highlight in different tone on any image.
- to clone of copy image information
- to remove any section of an image.

38. The Smudge tool

Mark only one oval.

is a pen icon

- is a hand icon
- is a pointing-finger icon
- is a brush icon
- Use the Dodge Tool \_\_\_\_\_ 39.

#### Mark only one oval.

- ) to highlight in different tone on any image.
- ) to remove any section of an image
- ) to sample a color from any image.
- to retouch the image
- 40. Use the Pen Tool

Mark only one oval.

- to draw paths around objects.
- to draw lines
- to create table
- to remove any section of an image

41. Use Red Eye Tool \_\_\_\_\_



- to Remove grey pupil
- to Remove brown pupil
- to Remove black pupil

42. The Healing Brush tool

Mark only one oval.

- Like the cloning tools
- Like the pen tool
- Like the shape tool
- Blur tool
- 43. What do call the yellow line from the timeline that can be use to add transition effect in Adobe Premiere Pro?

Mark only one oval.

- Transition line Keyframe **Opacity line** Playhead
- What is the file extension name for raw Premiere projects ? 44.

Mark only one oval.

- avi
- .wmv
- .mov
- .prproj
- 45. The short-cut key to render a video in Adobe Premiere pro is \_\_\_\_\_

- SPACE BAR.
- Enter
- Backspace
- Shift + ctrl + alt

46. The short-cut key to PAUSE a video in Adobe Premiere Pro is the

Mark only one oval.

$\bigcirc$	SPACE BAR.
$\bigcirc$	Enter

- Backspace
- Shift + ctrl + alt
- 47. Anything you import into your Adobe Premiere Pro will appear in the

Mark only one oval.

- Source Monitor
- Info Panel
- Project Panel
- Program Monitor
- 48. What are three parts of a video production plan?

Mark only one oval.

- Pre-production, Mid production and post-production
- Pre-production, production and post-production
- Pre-poduction, mid-production and final production
- Pre-production, production and final production
- 49. What is the file extension name for raw QuarkXPress projects ?

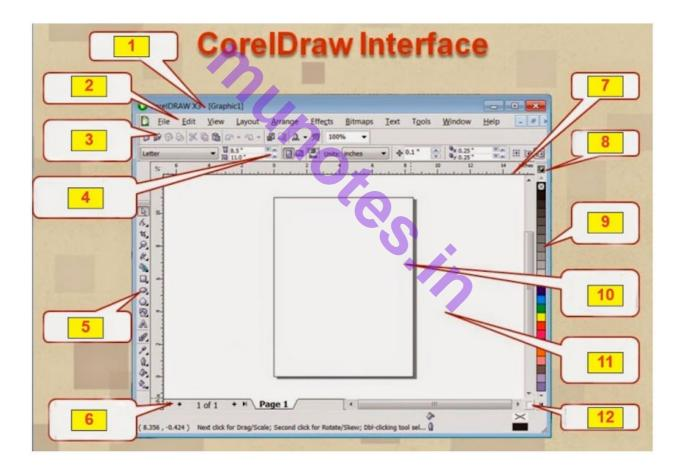
- .qxp
- .pds
- .cdr
- .prproj

50. Adobe Photoshop is \_\_\_\_\_

Mark only one oval.

- Photo editing software
- Video editing software
- Audio editing software
- Design Making software

This is a Graphical user Interface of Corel draw. Different bars of Coral draw are indicated by a number in this view. See the numbers of every bar carefully and choose the correct answer of following MCQs.



Mark only one oval.

**Tool Box** 

- Menu Bar
- **Option Bar**
- Status Bar
- What is the name of bar no. 7? 52.

Mark only one oval.

- Tool Box
- Rular Bar
- **Option Bar**
- Standard Toolbar
- 53. What is the name of bar no. 9?

Mark only one oval.

- Tool Box
- Rular Bar
- **Color Palatte**
- Color Wheel
- 54. What is the name of bar no. 5?

Mark only one oval.

Tool Box

Menu Bar

Color box

Standard Tollbar

This content is neither created nor endorsed by Google.

